

expansion shafts

Pneumatic










Friction and

knife shafts



Shaft handling

Shaft handling






Mechanical expansion shafts

Expansion couplings

Expansion chucks and adapters





Pneumatic expansion shafts



Mechanical expansion shafts



Expansion couplings



Expansion chucks and adapters



6

Friction and knife shafts



Shaft handling

Page Shaft handling 4 Inquiry data sheet, constructional form 1 6.1 6 Inquiry data sheet, constructional form 2 6.2 7

We want you to be successful

The expansion units presented in this catalogue originate from the Vorwald Classic Programme and the winding technology products developed and marketed by Deublin USA and Germany. By virtue of their specific features these products have acquired a large market share in the field of rewinding and unwinding systems in the paper and film processing industry ranging from the smallest to the largest installations. The shear breadth of products within the Neuenhauser-Vorwald range means that all areas of winding technology are now covered. Each product reflects the quality and experience of the manufacturing company behind it. Neuenhauser-Vorwald manufactures these products in European factories that are equipped with ultra-modern facilities and have been certified according to DIN ISO 9001. Our product quality and depth of experience ensures for all our customers economic utilisation of our expansion units.







Shaft handling

Expansion shaft pullers for Vorwald shafts and other brands

Vorwald shaft pullers (EA) are utilised in numerous different versions in all branches of the paper, plastic, metal foil and laminate materials processing industries. Constantly increasing reel weights and dimensions, automated production sequences and stricter regulations regarding work safety have led to the increasing replacement of manual handling of expansion shafts by automated shaft pullers. Shaft handling devices serve for pulling the expansion shafts out of the finished reel and for introducing them into the core. Further functions such as automated core loading from the core magazine or pick up and removal transportation of the finished reel, are available and can be included as one complete turn-key package.

Features and advantages

- · Many years of experience in handling expansion shafts
- The modular design system permits adaptation to actual requirements, from handling a small
 50 kg expansion shafts to the shaft weighing many tons for a paper machine
- Gentle hydraulic expansion of the shaft journals, with support when required
- · Automated venting of the expansion shaft
- Hydraulic lifting stroke with overload protection function protects the expansion shaft journals against deformation
- Vertical axis with roller rail system without play permits absolutely horizontal pull-out and feed-in of the expansion shafts
- Continuous jolt-free accelerations protect the expansion shaft and reduce machine wear
- Easy operator controls manually/semi-automatically/ fully automated, adapted to the customer requirements
- Interface adaptation to the existing machine is possible by incorporating a PLC
- Economically efficient by virtue of short reproducible working cycles
- Utilisation of proven brand components for hydraulics, drive and roller rail system ensures many years of economic and reliable operation
- Complete planning, production, and assembly to customer acceptance test on own premises
- Production complying
 with DIN ISO 9001
- Best service and quick parts availability through the powerful Neuenhauser organisation

Mobile clamping shaft puller

Constructional forms

The two standard constructional forms described below are offered for the expansion shaft handling system using the cantilever principle.

1. Travelling machine

Consisting of a machine bed with linear guides. A travelling machine stand is mounted on this machine bed. A clamping shaft take up plate is attached to the stand. When the finished reel has been put aside, the stand moves towards the expansion shaft, clamps the shaft journal and pulls out the expansion shaft continuously without jolts.

The height adaptation can take place from the shaft puller or from the reel depositing table. After the reel has been transported away (e.g. with a prism trolley), the shaft is equipped with a new core and the shaft puller then returns the expansion shaft in front of the machine or into the shaft magazine.

The chief feature of this version is that the shaft puller performs the clamping function and the travel movement.

2. Stationary version

Consisting of a stationary machine stand with expansion shaft take-up plate. The finished reel is deposited on a prism trolley in front of the shaft puller.



Expansion shaft puller with turnable prism trolley

The height adaptation is performed either by the shaft puller or by the prism lifting trolley. The shaft puller performs only the expansion shaft holding function. The shaft is pulled out by the reel trolley driven by an electric motor. The choice between versions will depend on which is the most economic solution in all the circumstances of each case. Which one of the two versions brings the economically most efficient result must be decided individually for each project. The best solution is often dictated by the available space or by the material flow of the finished reel.

3. Special version

In special cases or in the case of very heavy expansion shaft weights we can also offer a machine deviating from the standard solutions described here.

Please inquire. We are pleased to assist you with advice and service already in your project planning phase.

Options for Vorwald Shaft Pullers

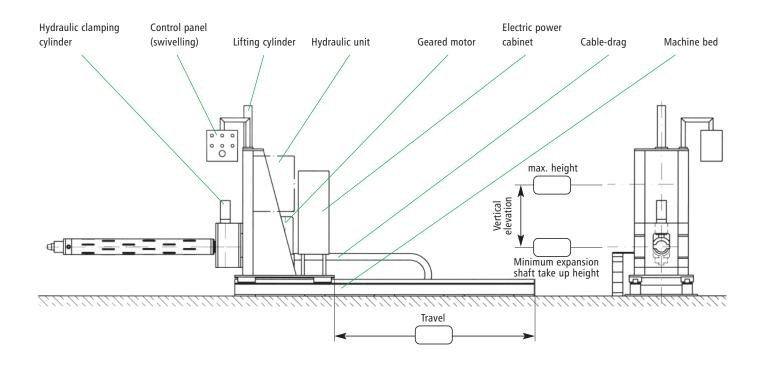
- Semi-automatic or fully automated operation with PLC
- Take up plate for customised expansion shafts
- Take up plate for two expansion shafts (aluminium separator)
- Prism lifting table with or without travel system

System supplementations

- Automatic reel feed
- Automatic core magazine
- Automatic shaft take over facility
- Automatic prism lifting table/prism under floor trolley with running gear and reel ejection device



Travelling Shaft Puller Constructional form 1



Version

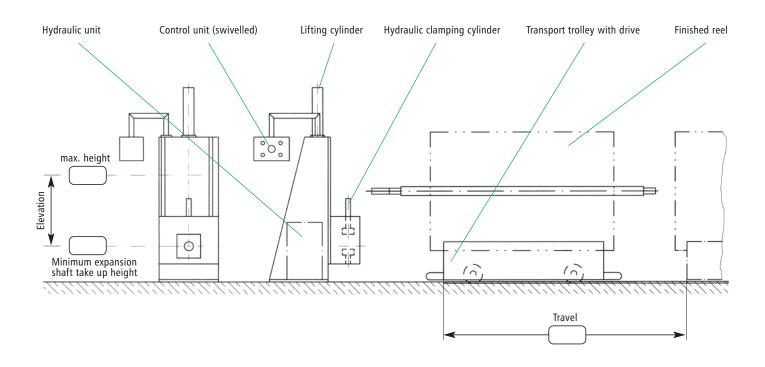
- □ Constructional form 1: Travelling Shaft Puller
- □ Constructional form 2: Stationary Shaft Puller
- □ Constructional form 3: Special version of Shaft Puller
- Options for Vorwald Shaft Pullers

Comments

Technical requirements

Expansion shaft weight (max.)	kg
Expansion shaft length (max.)	mm
Expansion shaft diameter (max.)	mm
Reel diameter (max.)	mm
Reel weight (max.)	
Expansion shaft take up height (min.)	
Expansion shaft take up height (max.)	mm
Vertical elevation	mm
Time for reel change	min.
Electric supply voltage V/	Hz
Control voltage	V/DC
Compressed air supply	
Operator control 🔲 manual	
🖵 semi-automatic	
fully automated	

Stationary Shaft Puller Contructional form 2



Version


- □ Constructional form 1: Travelling Shaft Puller
- □ Constructional form 2: Stationary Shaft Puller
- □ Constructional form 3: Special version of Shaft Puller
- Options for Vorwald Shaft Pullers

Comments

Technical requirements

Expansion shaft weight (max.)	kg
Expansion shaft length (r	nax.)	mm
Expansion shaft diameter		
Reel diameter (max.)		
Reel weight (max.)		
Expansion shaft take up	neight (min.)	mm
Expansion shaft take up		
Vertical elevation		mm
Time for reel change		min.
Electric supply voltage		
Control voltage		V/DC
Compressed air supply		bar
Operator control	🗅 manual	
	semi-automatic	
	fully automated	







Neuenhauser Maschinenbau GmbH

Sales Department Vorwald Expansion Units Iburger Straße 225 D-49082 Osnabrück Phone +49 (0) 5 41 / 5 05 46 - 0 Telefax +49 (0) 5 41 / 5 05 46 - 10 E-Mail neuenhauser@vorwald.de Internet www.vorwald.de

 Headquarters and service

 Hans-Voshaar-Straße 5

 D-49828 Neuenhaus

 Phone
 +49 (0) 59 41 / 604-0

 Telefax
 +49 (0) 59 41 / 604 - 206